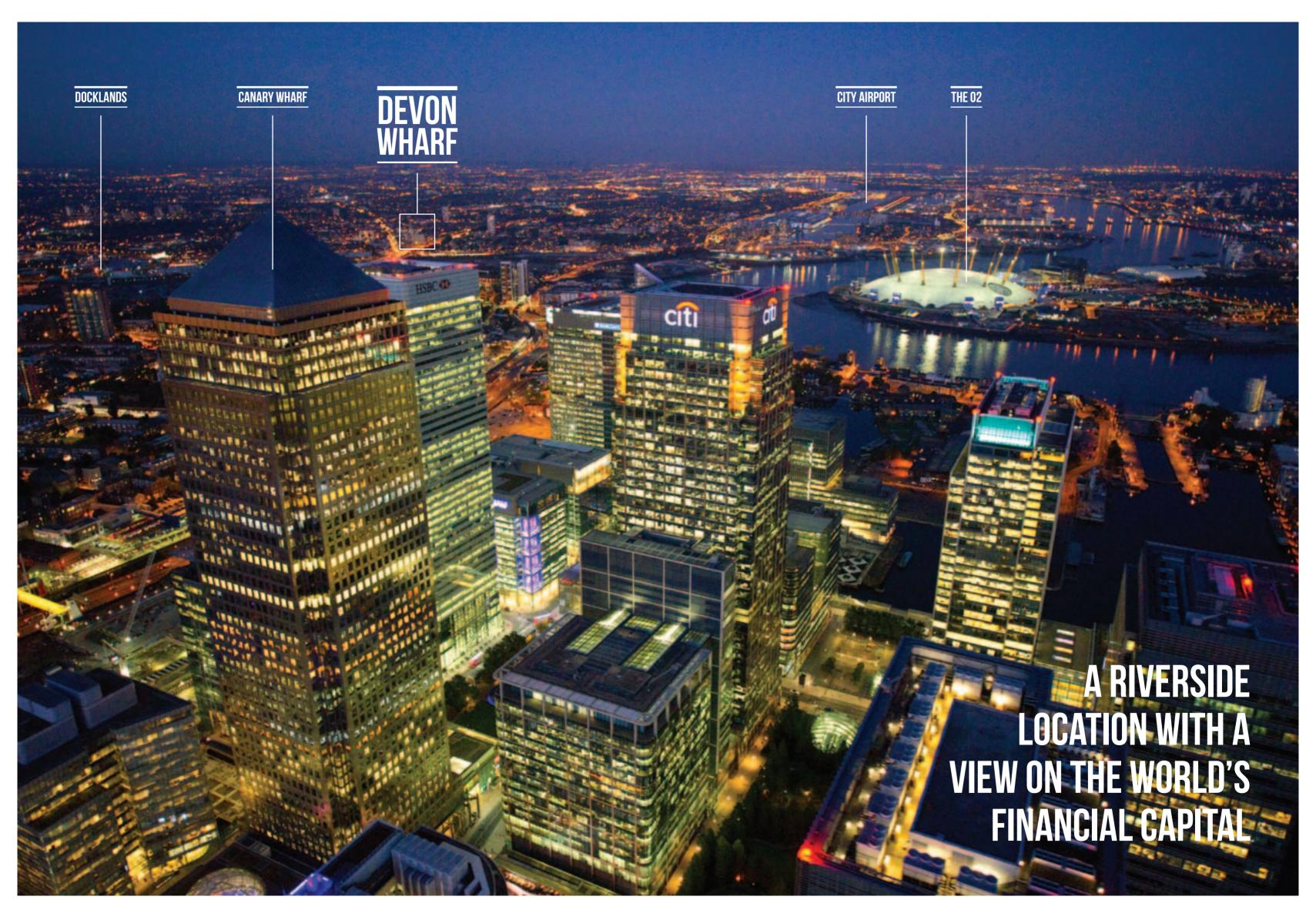
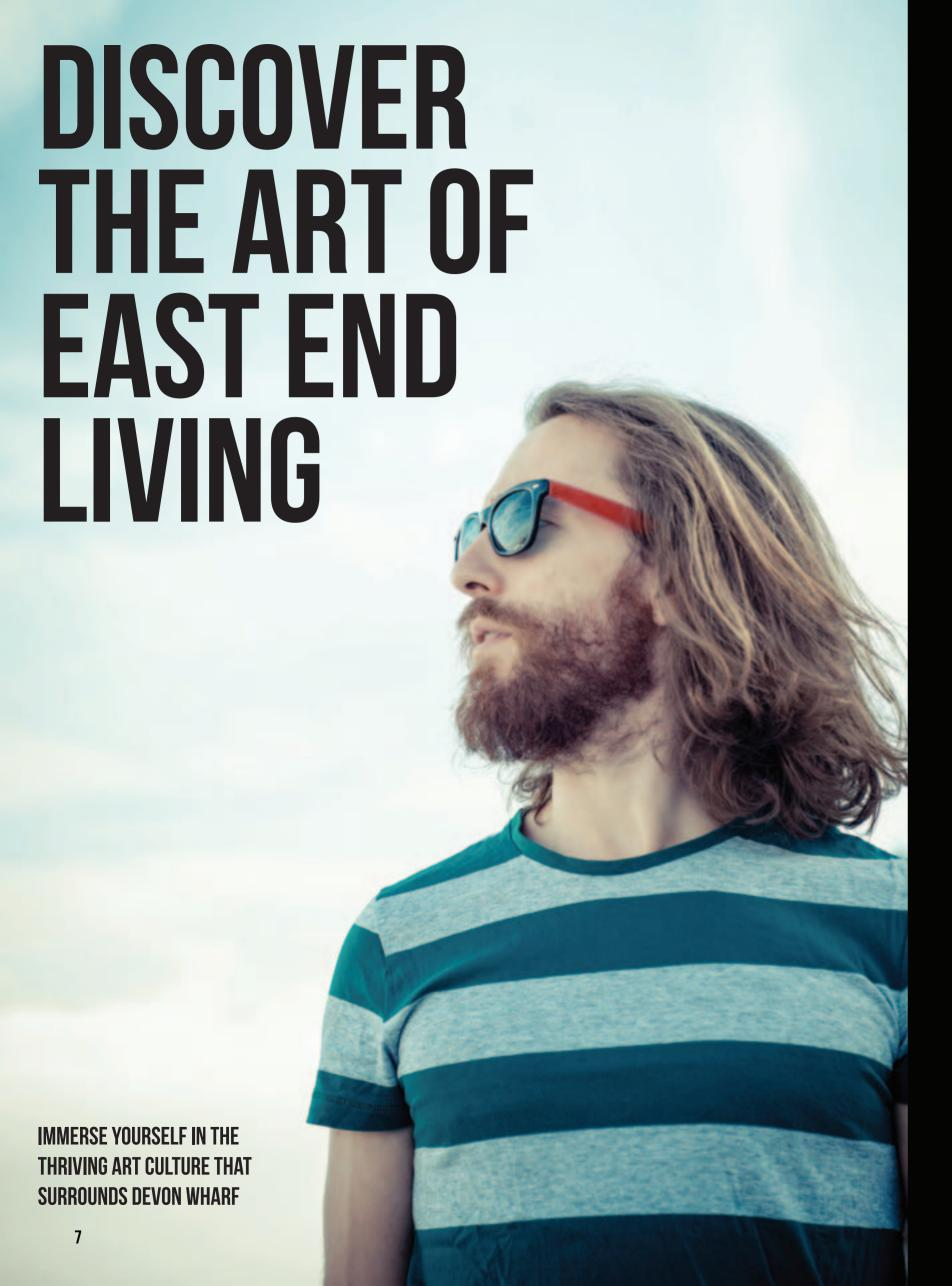
DEVON UHARF LONDON E14







 $\mathbf{3}$














A vibrant hub of creativity, East London's art scene continues to thrive as new generations of budding artists embrace the area's rich heritage. Renowned for its galleries and studios as well as the colourful street art that brightens up the walls of Shoreditch and contributes to London's ever-changing landscape, the area has a Bohemian energy that gives it a unique identity.







LONDON ON YOUR DOORSTEP

Everything that London has to offer is right on your doorstep. For work, both the City and Canary Wharf are in easy reach while Westfield Stratford, the capital's latest brightest retail centre, is just six minutes away. You can relax at Victoria Park or take in one of the world's top bands at the O2 Arena, and if you regularly need to fly on business, you'll be pleased to know that City Airport is also nearby.



<u>T0</u>	THE CITY
TIME	15 _{mins}
<u>BY</u>	DLR



<u>TO</u>	O2 ARENA	
TIME	10 _{mins}	
BY	DLR & JUBILEE LINE	








<u>TO</u>	CANARY WHARF
TIME	A
	4-MINS


<u>T0</u>	WESTFIELD STRATFORD	<u>T0</u>	CITY AI
TIME	6 _{MINS}	TIME	32
<u>BY</u>	DLR	ВУ	DLR

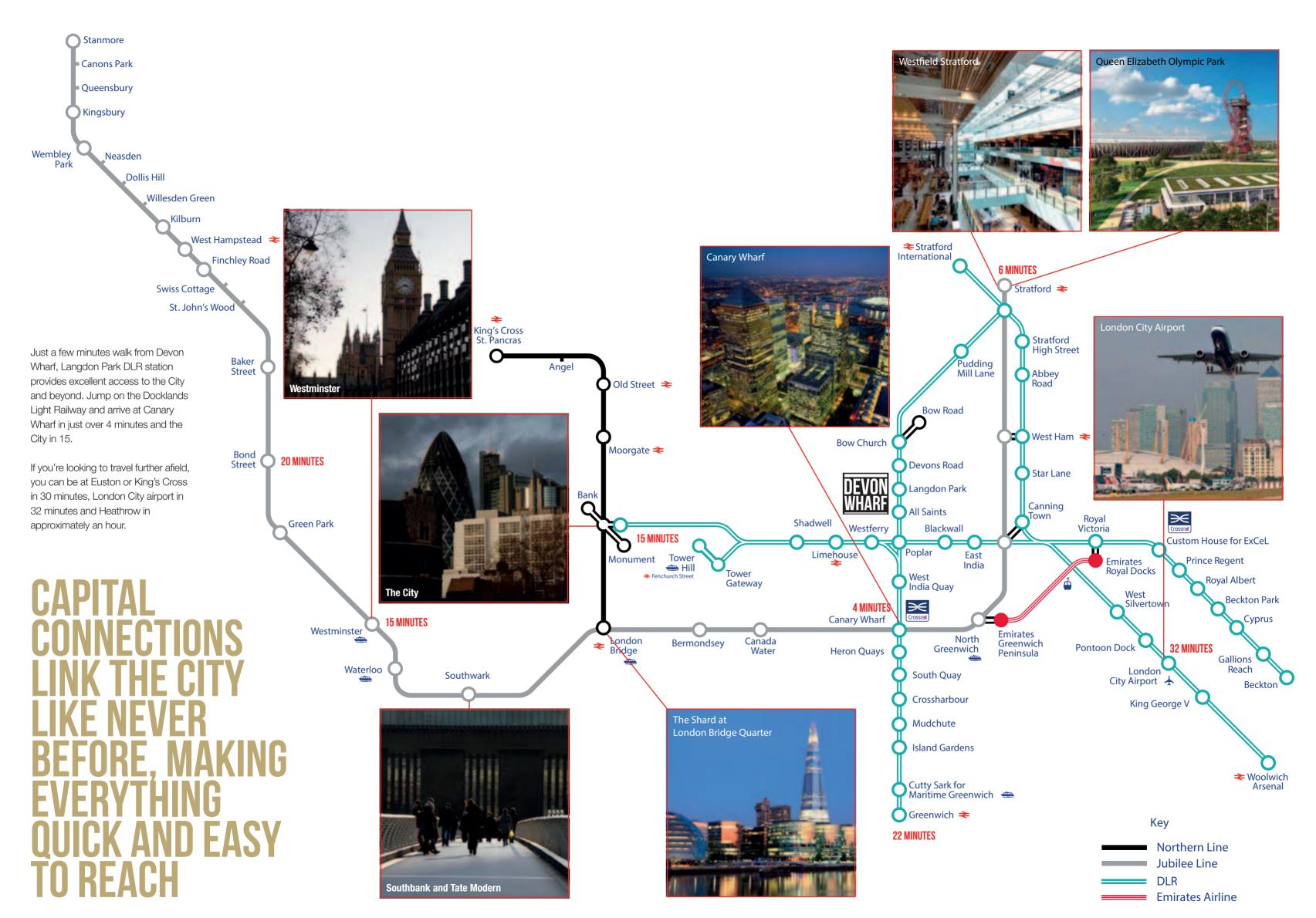
<u>T0</u>	CITY AIRPORT
TIME	32 _{MINS}
BY	DLR







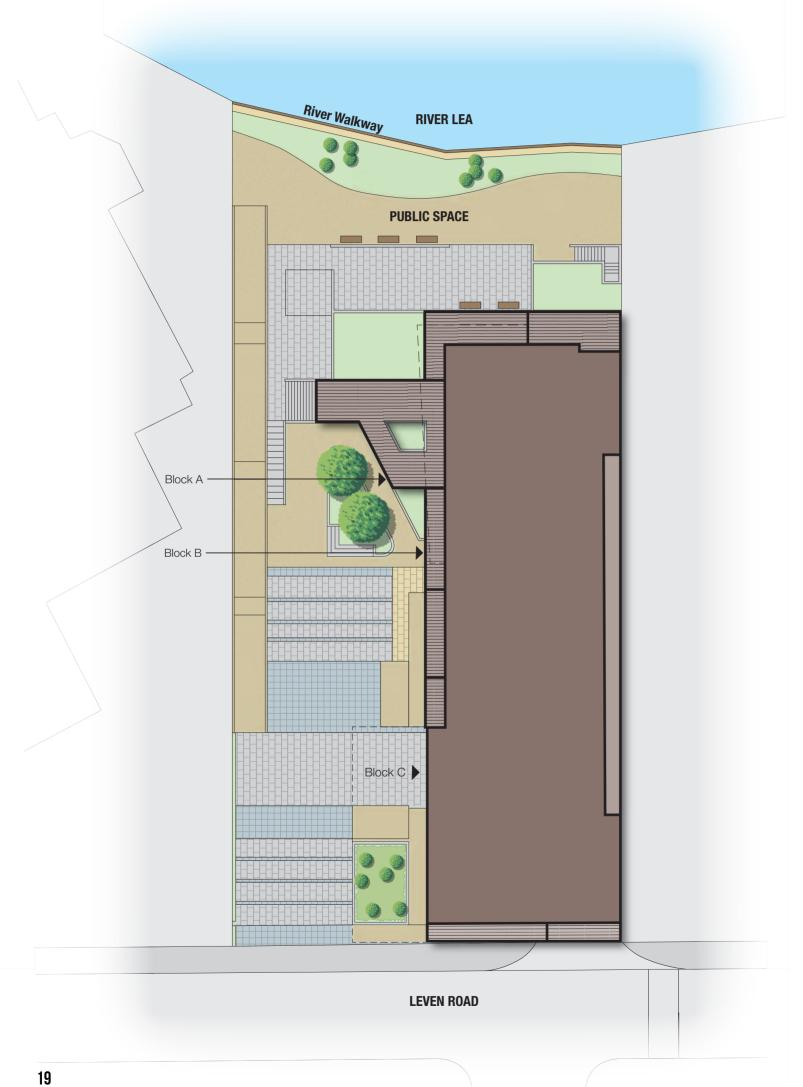


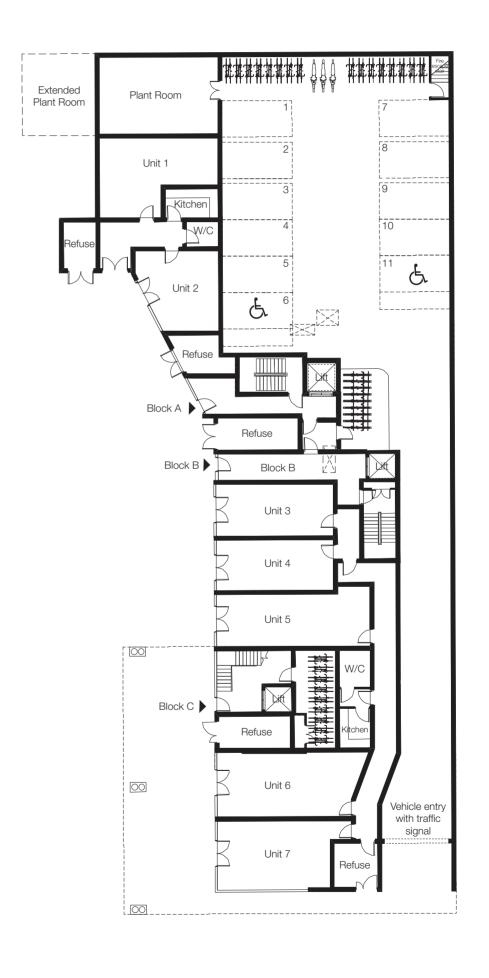




SITE PLAN

LOWER GROUND





BLOCK A

LEVEL





PLOT 1

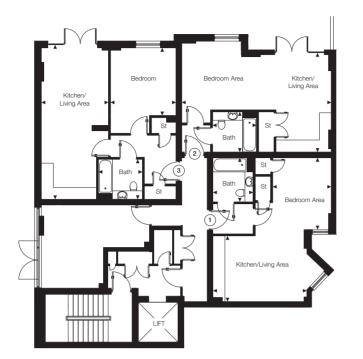
Kitchen/Living Area 4.696m x 3.292m 15'5" x 10'10" Bedroom Area 3.706m x 2.934m 12'2" x 9'8" Bathroom 2.208m x 2.012m 7'3" x 6'7" GIA c. 39.0 sq m 419.8 sq ft

PLOT 2 Kitchen/Living/

7.449m x 4.879m 24'5" x 52'6" Bedroom Area 2.200m x 2.014m 7'3" x 6'7" Bathroom GIA c. 387.5 sq ft 36.0 sq m

PLOT 3

Kitchen/Living Area 7.597m x 3.373m 24'11" x 11'1" Bedroom 3.375m x 3.307m 11'1" x 10'10" 2.200m x 2.005m 7'3" x 6'7" Bathroom GIA c. 538.2 sq ft 50.0 sq m





Block A LEVEL PLOT 4 Kitchen/Living Area 5.919m x 5.896m 19'5" x 19'4" Master Bedroom 3.438m x 2.945m 11'3" x 9'8" Bedroom 2 3.719m x 2.826m 12'2" x 9'3" 2.200m x 2.000m 7'3" x 6'7" Rathroom En-suite 0.000m x 0.000m 0'0" x 0'0 GIA c. 70.0 sq m 753.5 sq ft

BLOCK A

PLOT 5

Kitchen/Living Area 5.651m x 0.000m 18'6" x 0'0" 4.366m x 3.300m 14'4" x 10'10" Bedroom Bathroom 3.090m x 1.999m 10'2" x 6'7" 538.2 sq ft GIA c. 50.0 sq m

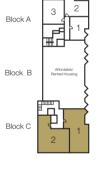
PLOT 6

Kitchen/Living Area 0.000m x 3.837m 0'0" x 12'7" 3.856m x 3.349m 12'8" x 11'0" 2.400m x 2.005m 7'10" x 6'7" Bedroom Bathroom GIA c. 50.0 sq m 538.2 sq ft

BLOCK C

LEVEL







Kitchen/Living Area 5.932m x 5.329m 19'6" x 17'6" 4.887m x 2.585m 16'0" x 8'6" 3.736m x 2.189m 12'3" x 7'2" Master Bedroom Bedroom 2 4.320m x 0.000m 14'2" x 0'0" Bedroom 3 2.200m x 2.015m 7'3" x 6'7" Bathroom En-suite 2.115m x 1.600m 6'11" x 5'3" GIA c. 87.0 sq m 936.5 sq ft

PLOT 2

Kitchen/Living Area 0.000m x 3.768m 0'0" x 12'4" Master Bedroom 0.000m x 3.034m 0'0" x 9'11" 0.000m x 3.201m 0'0" x 10'6" Bedroom 2 Bedroom 3 4.485m x 4.388m 14'9" x 14'5" Bathroom 0.000m x 2.000m 0'0" x 6'7" 2.115m x 1.600m 6'11" x 5'3" GIA c. 86.0 sq m 925.7 sq ft





BLOCK C

LEVEL





PLOT 3

Kitchen/Living Area 5.932m x 5.329m 19'6" x 17'6" Master Bedroom 4.887m x 2.585m 16'0" x 8'6" 3.736m x 2.189m 12'3" x 7'2" 4.320m x 0.000m 14'2" x 0'0" Bedroom 2 Bedroom 3 2.200m x 2.015m 7'3" x 6'7" Bathroom 2.115m x 1.600m 6'11" x 5'3" GIA c. 87.0 sq m 936.5 sq ft

PLOT 4

Kitchen/Living Area 8.265m x 0.000m 27'1" x 0'0" 0.000m x 2.865m 0'0" x 9'5" 2.200m x 2.000m 7'3" x 6'7" Bedroom Bathroom GIA c. 51.4 sq m 553.3 sq ft

PLOT 5

Kitchen/Living Area 8.265m x 0.000m 27'1" x 0'0" Master Bedroom 3.315m x 3.305m 10'11" x 10'10" Bedroom 2 4.707m x 2.655m 5'5" x 8'9" Bathroom 2.220m x 2.000m 7'3" x 6'7" 753.5 sq ft GIA c. 70.0 sq m

PLOT 6

5.964m x 4.754m 19'7" x 15'7" 3.096m x 2.515m 10'2" x 8'3"

Kitchen/Living Area Master Bedroom Bedroom 2 Bathroom En-suite GIA c.

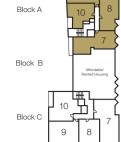
5.306m x 3.210m 17'5" x 10'6" 2.240m x 2.001m 7'4" x 6'7" 2.146m x 1.604m 7'0" x 5'3" 70.7 sq m 761.0 sq ft

The room sizes shown are taken to the widest point in each room wall to wall, and a tolerance of +/- 5% is allowed.

Point from which dimensions are measured. GIA measurements are approximate and exclude Terrace/Balcony areas. These floor plans are a guide only and may be subject to change. External finishes, window positions, landscaping and configuration may vary from plot to plot. Please refer to the Sales Advisor for further details.

BLOCK A

LEVEL





PLOT 7

Kitchen/Living Area 5.160m x 4.492m 16'11" x 14'9" Master Bedroom 4.966m x 2.876m 16'4" x 9'5" Bedroom 2 4.720m x 2.674m 15'6" x 8'9" 2.198m x 2.000m 7'3" x 6'7" Rathroom 2.109m x 1.541m 6'11" x 5'1" En-suite GIA c. 764.2 sq ft 71.0 sq m

PLOT 8

Kitchen/Living Area 5.919m x 5.896m 19'5" x 19'4" Master Bedroom 3.438m x 2.945m 11'3" x 9'8" Bedroom 2 3.719m x 2.826m 12'2" x 9'3" Bathroom 2.200m x 2.000m 7'3" x 6'7" 2.130m x 1.652m 7'0" x 5'5" En-suite 753.5 sq ft GIA c. 70.0 sq m

PLOT 9

Kitchen/Living Area 5.651m x 0.000m 18'6" x 0'0" 4.366m x 3.300m 14'4" x 10'11" Bedroom Bathroom 3.090m x 1.999m 10'2" x 6'7" 538.2 sq ft GIA c. 50.0 sq m

PLOT 10

Kitchen/Living Area 0.000m x 3.837m 0'0" x 12'7" 3.856m x 3.349m 12'8" x 11'0" 2.400m x 2.005m 7'10" x 6'7" Bedroom Rathroom 538.2 sq ft GIA c. 50.0 sa m

BLOCK C

LEVEL





PLOT 7

5.932m x 5.329m 19'6" x 17'6" 4.887m x 2.585m 16'0" x 8'6" Kitchen/Living Area Master Bedroom Bedroom 2 3.738m x 2.189m 12'3" x 7'2" Bedroom 3 4.320m x 0.000m 14'2" x 0'0 2.200m x 2.015m 7'3" x 6'7" 2.115m x 1.600m 6'11" x 5'3" Bathroom En-suite 936.5 sq ft GIA c. 87.0 sq m

PLOT 8

8.922m x 3.337m 29'3" x 10'11" Kitchen/Living Area 4.138m x 2.865m 13'7" x 9'5" Bedroom Bathroom 2.200m x 2.000m 7'3" x 6'7" GIA c. 52.0 sq m 559.7 sq ft

PLOT 9

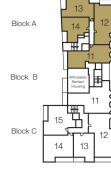
Kitchen/Living Area 8.265m x 0.000m 27'1" x 0'0" 4.707m x 3.305m 15'5" x 10'10" 4.707m x 2.654m 15'5" x 8'8" Master Bedroom Bedroom 2 2.200m x 2.000m 7'3" x 6'7" Bathroom GIA c. 70.0 sq m 753.5 sq ft

<u>PLOT 10</u>

Kitchen/Living Area 5.964m x 4.754m 19'7" x 15'7" Master Bedroom 3.906m x 2.515m 12'10" x 8'3" 5.306m x 3.210m 17'5" x 10'6" 2.240m x 2.001m 7'4" x 6'7" Bedroom 2 Bathroom 2.146m x 1.604m 7'0" x 5'3" En-suite 761.0 sq ft GIA c. 70.7 sq m



BLOCK A





<u>PLOT 11</u>

5.160m x 4.492m 16'11" x 14'9" Kitchen/Living Area Master Bedroom 4.966m x 2.876m 16'4" x 9'5" Bedroom 2 4.720m x 2.674m 15'6" x 8'9" 2.198m x 2.000m 7'3" x 6'7" Bathroom 2.116m x 1.600m 6'11" x 5'3" En-suite GIA c. 71.0 sq m 764.2 sq ft

PLOT 12 Kitchen/Living Area 5.919m x 5.896m 19'5" x 19'4" Master Bedroom 3.438m x 2.945m 11'3" x 9'8" Bedroom 2 3.719m x 2.826m 12'2" x 9'3" Bathroom 2.200m x 2.000m 7'3" x 6'7" 2.130m x 1.652m 7'0" x 5'5" En-suite 70.0 sq m GIA c. 753.5 sq ft

PLOT 13

0.000m x 5.651m 0'0" x 18'6" Kitchen/Living Area 4.366m x 3.300m 14'4" x 10'10" Bedroom Bathroom 3.090m x 1.999m 10'2" x 6'7" 538.2 sq ft GIA c. 50.0 sq m

PLOT 14

Kitchen/Living Area 0.000m x 3.837m 0'0" x12'7" 3.856m x 3.349m 12'8" x 11'0" 2.400m x 2.205m 7'10" x 7'3" Bedroom Rathroom GIA c. 50.0 sq m 538.2 sq ft

The room sizes shown are taken to the widest point in each room wall to wall, and a tolerance of +/- 5% is allowed. \blacktriangleleft Point from which dimensions are measured. GIA measurements are approximate and exclude Terrace/Balcony areas. These floor plans are a guide only and may be subject to change. External finishes, window positions, landscaping and configuration may vary from plot to plot. Please refer to the Sales Advisor for further details.

BLOCK C

THREE





<u>PLOT 11</u>

GIA c	99 A ca m	0/17 2 ca ft
En-suite	2.115m x 1.600m	6'11" x 5'3"
Bathroom	2.200m x 0.000m	7'3" x <mark>0'0"</mark>
Bedroom 3	3.857m x 3.031m	12'8" x 9'11"
Bedroom 2	3.857m x 1.868m	12'8" x 6'2"
Master Bedroom	5.090m x 0.000m	16'8" x <mark>0'0"</mark>
Kitchen/Living Area	8.250m x 3.635m	27'1" x 11'11

<u>PLOT 12</u>

GIA c.	87.0 sa m	936.5 sn ft
En-suite	2.115m x 1.600m	6'11" x 5'3
Bathroom	2.200m x 2.015m	7'3" x 6'7"
Bedroom 3	4.320m x 0.000m	14'2" x 0'0
Bedroom 2	3.736m x 2.189m	12'3" x 7'2
Master Bedroom	4.887m x 2.585m	16'0" x 8'6
Kitchen/Living Area	5.932m x 5.329m	19'6" x 17'

<u>PLOT 13</u>

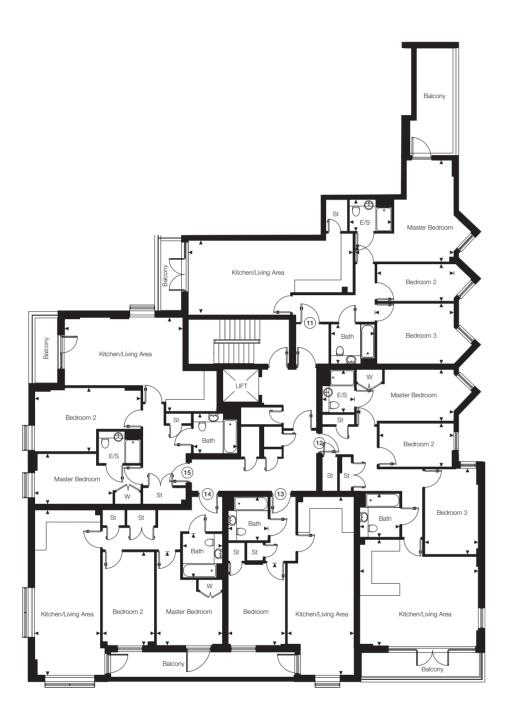
GIA c.	51.4 sq m	553.3 sq ft
Bathroom	2.200m x 2.000m	7'3" x 6'7"
Bedroom	4.138m x 2.865m	13'7" x 9'5"
Kitchen/Living Area	8.922m x 3.337m	29'3" x 10'11

<u>PLOT 14</u>

GIA c.	70.0 sq m	753.5 sq ft
Bathroom	2.200m x 2.000m	7'3" x 6'7"
Bedroom 2	4.707m x 2.654m	15'5" x 8'8"
Master Bedroom	4.707m x 3.305m	15'5" x 10'10
Kitchen/Living Area	8.265m x 0.000m	27'1" x <mark>0'0"</mark>

<u>PLOT 15</u>

<u> </u>		
Kitchen/Living Area	5.964m x 4.754m	19'7" x 15'7"
Master Bedroom	3.906m x 2.515m	12'10" x 8'3"
Bedroom 2	5.306m x 3.210m	17'5" x 10'6"
Bathroom	2.240m x 2.001m	7'4" x 6'7"
En-suite	2.146m x 1.604m	7'0" x 5'3"
GIA c.	70.7 sq m	761.0 sq ft

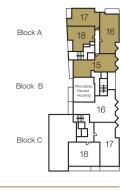




BLOCK A

<u>LEVEL</u>







<u>PLOT 15</u>

GIA c.	71.0 sg m	764.2 sq ft
En-suite	2.109m x 1.541m	6'11" x 5'1"
Bathroom	2.198m x 2.000m	7'3" x 6'7"
Bedroom 2	4.720m x 2.674m	15'6" x 8'9"
Master Bedroom	4.966m x 2.876m	16'4" x 9'5"
Kitchen/Living Area	5.160m x 4.492m	16'11" x 14'

PLOT 16

<u>PLUI IU</u>		
Kitchen/Living Area	5.919m x 5.896m	19'5" x 19'4'
Master Bedroom	3.438m x 2.945m	11'3" x 9'8"
Bedroom 2	3.719m x 2.826m	12'2" x 9'3"
Bathroom	2.200m x 2.000m	7'3" x 6'7"
En-suite	2.130m x 1.652m	7'0" x 5'5"
GIA c.	70.0 sq m	753.5 sq ft

PLOT 17

IA c.	50.0 sq m	538.2 sq ft	
		.02 / 0 /	
athroom	3.090m x 1.999m	10'2" x 6'7"	
edroom	4.366m x 3.300m	14'4" x 10'10"	
tchen/Living Area	0.000m x 5.651m	0'0" x 18'6"	
<u>LUI 17</u>			

PLOT 18

A c.	50.0 sg m	538.2 sq
throom	2.400m x 2.205m	7'10" x 7'
droom	3.856m x 3.349m	12'8" x 1
chen/Living Area	0.000m x 3.837m	0'0" x 12'

The room sizes shown are taken to the widest point in each room wall to wall, and a tolerance of +/- 5% is allowed.
Point from which dimensions are measured. GIA measurements are approximate and exclude Terrace/Balcony areas. These floor plans are a guide only and may be subject to change. External finishes, window positions, landscaping and configuration may vary from plot to plot. Please refer to the Sales Advisor for further details.

BLOCK C

LEVEL

FOUR





<u>PLOT 16</u>

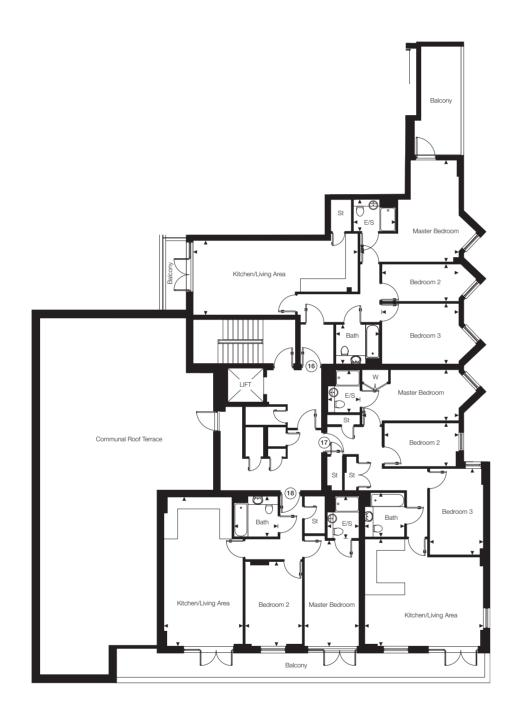
Kitchen/Living Area 8.250m x 3.585m 27'1" x 11'9" Master Bedroom 5.090m x 4.887m 16'8" x 16'0" Bedroom 2 3.857m x 1.868m 12'8" x 6'2" 3.857m x 3.031m 12'8" x 9'11" Bedroom 3 0.000m x 2.200m 0'0" x 7'3" Bathroom 2.115m x 1.600m 6'11" x 5'3" En-suite GIA c. 88.0 sq m 947.1 sq ft

<u>PLOT 17</u>

Kitchen/Living Area 5.932m x 5.329m 19'6" x 17'6" Master Bedroom 4.887m x 2.585m 16'0" x 8'6" Bedroom 2 3.736m x 2.189m 12'3" x 7'2" 4.320m x 0.000m 14'2" x 0'0 Bedroom 3 2.200m x 2.015m 7'3" x 6'7" Bathroom 2.115m x 1.600m 6'11" x 5'3" En-suite GIA c. 87.0 sq m 936.5 sq ft

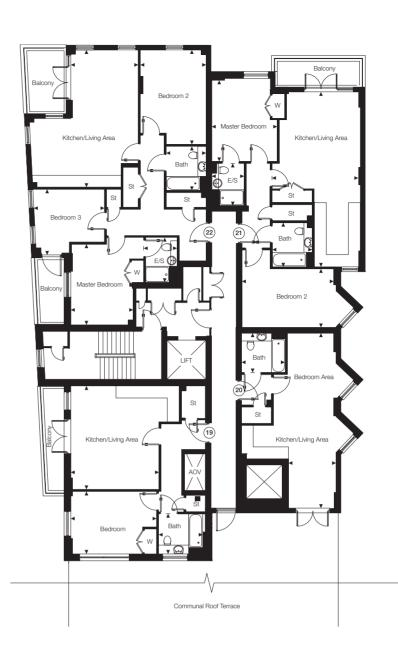
<u>PLOT 18</u>

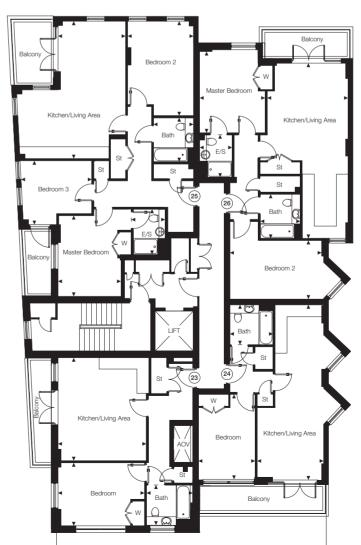
Kitchen/Living Area 7.709m x 3.955m 25'4" x 13'0" 5.268m x 2.485m 17'3" x 8'2" 4.248m x 2.861m 13'11" x 9'5" Master Bedroom Bedroom 2 2.200m x 2.015m 7'3" x 6'7" Bathroom 2.115m x 1.610m 6'11" x 5'3" En-suite GIA c. 72.0 sq m 775.0 sq ft



The room sizes shown are taken to the widest point in each room wall to wall, and a tolerance of +/- 5% is allowed.

Point from which dimensions are measured. GIA measurements are approximate and exclude Terrace/Balcony areas. These floor plans are a guide only and may be subject to change. External finishes, window positions, landscaping and configuration may vary from plot to plot. Please refer to the Sales Advisor for further details.

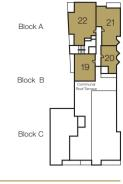




BLOCK A

LEVEL







PL	OT	1	9	
<i></i>			_	

8.758m x 4.305m 28'9" x 14'1" Kitchen/Living Area Bedroom 4.060m x 3.280m 13'4" x 10'9" Bathroom 2.197m x 2.000m 7'3" x 6'7" 74.0 sq m 796.5 sq ft GIA c.

PLOT 20 Kitchen/Living/

8.761m x 3.325m 28'9" x 10'11" 2.225m x 2.000m 7'4" x 6'7" Bedroom Area Bathroom GIA c. 53.9 sq m 580.2 sq ft

<u>PLOT 21</u>

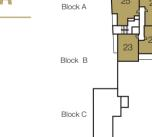
8.758m x 4.305m 28'9" x 14'1" Kitchen/Living Area Master Bedroom 4.060m x 3.280m 13'4" x 10'9" Bedroom 2 4.697m x 2.937m 15'5" x 9'8" 2.197m x 2.000m 7'3" x 6'7" 0.000m x 0.000m 0'0" x 0'0" Bathroom En-suite 74.0 sq m 796.5 sq ft GIA c.

PLOT 22

Kitchen/Living Area 6.885m x 3.383m 22'7" x 11'1" Master Bedroom 4.001m x 3.070m 13'2" x 10'1" Bedroom 2 4.717m x 3.298m 15'6" x 10'10" Bedroom 3 0.000m x 3.188m 0'0" x 10'6" 2.204m x 2.000m 7'3" x 6'7" Rathroom 2.240m x 1.600m 7'4" x 5'3" En-suite GIA c. 94.4 sq m 1016.1 sq ft

BLOCK A

LEVEL





<u>PLOT 23</u>

5.194m x 4.402m 17'0" x 14'5" Kitchen/Living Area Bedroom Bathroom GIA c.

0.000m x 0.000m 0'0" x 0'0" 2.225m x 2.033m 7'4" x 6'8" 53.8 sq m 579.1 sq ft

6.885m x 3.383m 22'7" x 11'1"

4.001m x 3.124m 13'2" x 10'3"

4.717m x 3.273m 15'6" x 10'9"

0.000m x 3.188m 0'0" x 10'6" 2.204m x 2.000m 7'3" x 6'7" 2.265m x 1.600m 7'5" x 5'3"

94.4 sq m

PLOT 24

Kitchen/Living Area 8.761m x 3.325m 28'9" x 10'11" 4.248m x 2.817m 13'11" x 9'3" Bedroom 2.198m x 2.000m 7'3" x 6'7" Bathroom 547.9 sq ft GIA c. 50.9 sq m

PLOT 25

Kitchen/Living Area Master Bedroom Bedroom 2 Bedroom 3 Bathroom En-suite GIA c.

PLOT 26

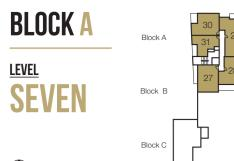
Kitchen/Living Area Master Bedroom Bedroom 2 Bathroom En-suite GIA c.

8.758m x 4.069m 28'9" x 13'5" 4.060m x 3.280m 13'4" x 10'9" 4.697m x 2.937m 15'5" x 9'8" 2.197m x 2.000m 7'3" x 6'7" 2.115m x 1.600m 6'11" x 5'3" 74.0 sq m

796.5 sq ft

1016.1 sq ft

28



PLOT 27

 Kitchen/Living Area
 5.194m x 4.402m
 17'0" x 14'5"

 Bedroom
 0.000m x 0.000m
 0'0" x 0'0"

 Bathroom
 2.225m x 2.000m
 7'4" x 6'7"

 GIA c.
 53.8 sq m
 579.1 sq ft

<u>PLOT 28</u>

 Kitchen/Living Area
 8.761m x 3.325m
 28'9" x 10'11"

 Bedroom
 4.248m x 2.817m
 13'11" x 9'3"

 Bathroom
 2.198m x 2.000m
 7'3" x 6'7"

 GIA c.
 50.9 sq m
 547.9 sq ft

<u>PLOT 29</u>

 Kitchen/Living Area
 8.758m x 4.244m
 28'9" x 13'11"

 Master Bedroom
 0.000m x 0.000m
 0'0" x 0'0"

 Bedroom 2
 0.000m x 3.105m
 0'0" x 10'2"

 Bathroom
 2.199m x 2.003m
 7'3" x 6'7"

 En-suite
 2.155m x 1.600m
 7'1" x 5'3"

 GIA c.
 71.9 sq m
 773.9 sq ft

PLOT 30

 Kitchen/Living Area
 0.000m x 3.282m
 0'0" x 10'9"

 Bedroom
 5.428m x 0.000m
 17'10" x 0'0"

 Bathroom
 2.203m x 2.069m
 7'3" x 6'9"

 GIA c.
 52.3 sq m
 562.9 sq ft

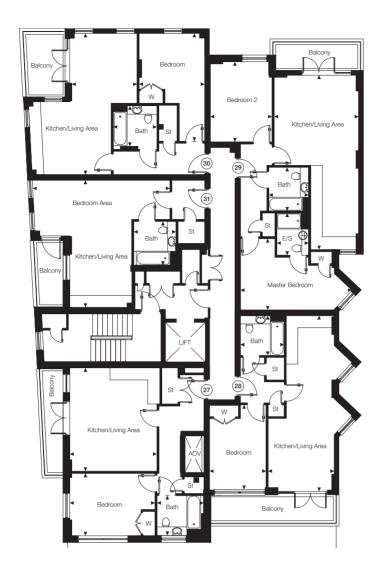
<u>PLOT 31</u>

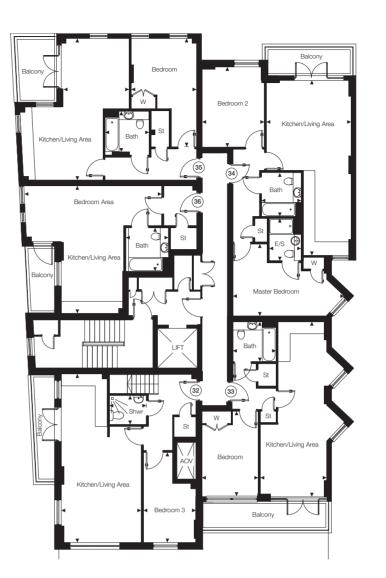
 Kitchen/Living/

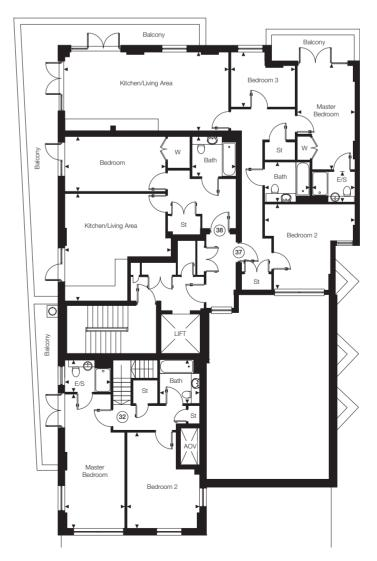
 Bedroom Area
 6.398m x 0.000m
 21'0" x 0'0"

 Bathroom
 2.203m x 2.069m
 7'3" x 6'9"

 GIA c.
 38.5 sq m
 414.4 sq ft

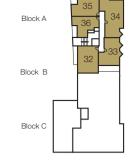








LEVEL FIGHT





PLOT 32 (DUPLEX: LOWER FLOOR)

 Kitchen/Living Area
 0.000m x 4.008m
 0'0" x 13'2"

 Bedroom
 4.432m x 0.000m
 14'6" x 0'0"

 Shower Room
 1.864m x 1.449m
 6'1" x 4'9"

 GIA c.
 100.0 sq m
 1076.4 sq ft

PLOT 33

 Kitchen/Living Area
 8.761m x 3.325m
 28'9" x 10'11"

 Bedroom
 4.248m x 2.817m
 13'11" x 9'3"

 Bathroom
 2.198m x 2.000m
 7'3" x 6'7"

 GIA c.
 50.9 sq m
 547.9 sq ft

PLOT 34

 Kitchen/Living Area
 8.758m x 4.244m
 28'9" x 13'11"

 Master Bedroom
 0.000m x 0.000m
 0'0" x 0'0"

 Bedroom 2
 0.000m x 3.105m
 0'0" x 10'2"

 Bathroom
 2.199m x 2.030m
 7'3" x 6'8"

 En-suite
 2.115m x 1.600m
 6'11" x 5'3"

 GIA c.
 71.9 sq m
 773.9 sq ft

PLOT 35

 Kitchen/Living Area
 0.000m x 3.282m
 0'0" x 10'9"

 Bedroom
 5.428m x 0.000m
 17'10" x 0'0"

 Bathroom
 2.203m x 2.069m
 7'3" x 6'9"

 GIA c.
 52.3 sq m
 562.9 sq ft

PLOT 36

 Kitchen/Living/

 Bedroom Area
 0.000m x 6.398m
 0'0" x 21'0"

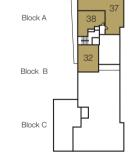
 Bathroom
 2.179m x 2.106m
 7'2" x 6'11"

 GIA c.
 38.5 sq m
 414.4 sq ft

BLOCK A

LEVEL

NINE





PLOT 32 (DUPLEX: UPPER FLOOR)

 Master Bedroom
 0.000m x 3.004m
 0'0" x 9'10"

 Bedroom 2
 4.806m x 3.636m
 15'9" x 11'11"

 Bathroom
 2.185m x 1.997m
 7'2" x 6'7"

 En-suite
 2.306m x 1.600m
 7'7" x 5'3"

 GIA c.
 100.0 sq m
 1076.4 sq ft

PLOT 37

 Kitchen/Living Area
 8.199m x 0.000m
 26'11" x 0'0"

 Master Bedroom
 5.197m x 0.000m
 17'1" x 0'0"

 Bedroom 2
 4.534m x 4.286m
 14'11" x 14'1"

 Bedroom 3
 3.238m x 2.761m
 10'7" x 9'1"

 Bathroom
 2.267m x 2.000m
 7'5" x 6'7"

 En-suite
 2.152m x 1.531m
 7'1" x 5'0"

 GlA c.
 96.0 sq m
 1033.3 sq ft

<u>PLOT 38</u>

 Kitchen/Living Area
 0.000m x 0.000m
 0'0" x 0'0"

 Bedroom
 5.041m x 2.751m
 16'6" x 9'0"

 Bathroom
 2.200m x 2.000m
 7'3" x 6'7"

 GIA c.
 52.0 sq m
 559.7 sq ft

The room sizes shown are taken to the widest point in each room wall to wall, and a tolerance of +/- 5% is allowed. Point from which dimensions are measured. GIA measurements are approximate and exclude Terrace/Balcony area.
These floor plans are a guide only and may be subject to change. External finishes, window positions, landscaping and configuration may vary from plot to plot. Please refer to the Sales Advisor for further details.









THE SPECIFICATION

INTERNAL FINISHES & DECOR

- Smooth-finished plaster to all walls and ceilings
- Emulsion paint finish to walls and ceilings throughout
- Gloss white paint to skirtings and architraving
- Paint grade single panel moulded doors throughout with complementary chrome finish door furniture
- Fitted quality pile carpets with independent underlay to bedrooms
- Karndean or Amtico flooring to hallways and kitchen/living rooms
- Built in wardrobes with integral shelving to bedrooms

KITCHENS

- Custom designed range of wall and base units
- Composite or granite work surfaces with upstand
- Stainless steel 1½ bowl sink with dual control monobloc mixer tap

APPLIANCES

- A range of energy efficient integrated appliances to include:
- Hob
- Electric oven
- ExtractorDishwasher
- Fridge freezer

BATHROOMS/EN-SUITES AND WCS

- Contemporary style with white Duravit or Villeroy & Boch sanitaryware
- Chrome finish monobloc mixer taps with pop up waste
- Chrome finish thermostatically controlled shower to en-suites
- Ceramic wall & floor tiling to bathrooms and en-suites
- Thermostatically controlled shower mixer system to baths
- Chrome finish heated towel rails to bathrooms and en-suites
- Fitted mirror cabinet with integrated light and shaver socket to bathrooms and en-suites

ENTRANCE & COMMUNALS

- Contemporary and lit paved entrances and rear communal garden area
- Private terraces or balconies to many dwellings
- Decorative lighting and emergency lights to entrance lobby, internal corridors and externals
- Tiled communal entrance lobbies and stairs to basement
- Internal corridors and stairs (excl basement) to be finished in quality pile carpet
- Passenger lift with quality internal finishes to serve all floors
- Secure basement car parking*

SECURITY & ELECTRICS

- Audio-visual door entry system to each apartment from main front entrance
- High security locks with security viewers fitted to apartment entrance doors
- Recessed ceiling downlighters to hallways,

 kitchen/living rooms, bathrooms and on suit
- kitchen/living rooms, bathrooms and en-suites
- Contemporary finish light switches and sockets throughout
- Mains operated smoke detectors with battery back-up, broadband, telephone and Sky satellite provision to living room and master bedroom

ENERGY EFFICIENCY

- Energy saving light bulbs
- High performance double glazed windows and patio doors
- Heat retaining wall and floor insulation
- Dual flush toilet cisterns
- Bicycle storage
- Refuse facilities


STRUCTURAL WARRANTY

• 10 Year NHBC Structural Warranty


*Available through separate negotiation.

ABOUT US





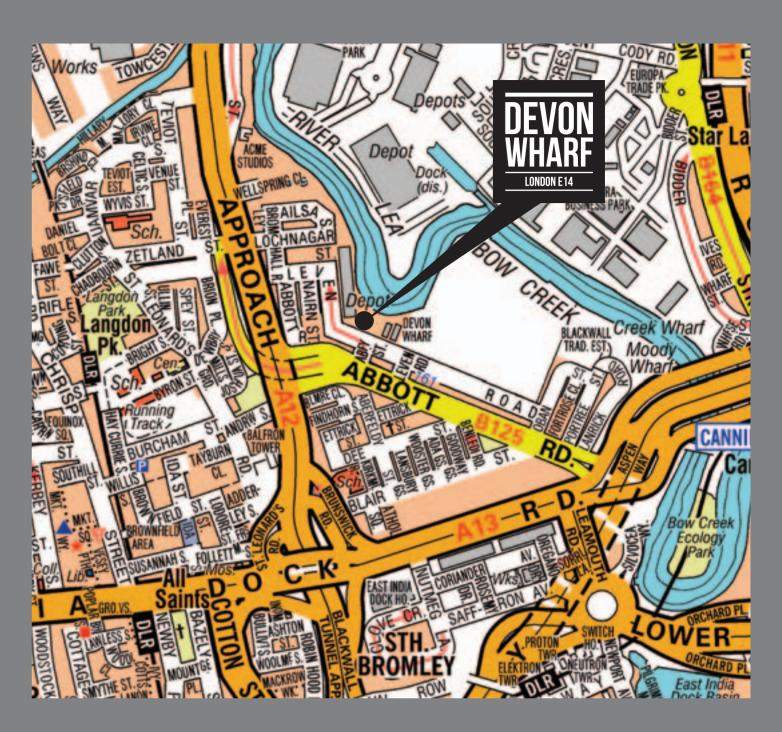
Photography of previous Mizen developments.





WITH NEARLY 30 YEARS' EXPERIENCE IN THE BUILT ENVIRONMENT, MIZEN HAS EARNED ITS REPUTATION AS ONE OF LONDON'S LEADING DEVELOPERS.

With a sterling reputation built on delivering homes of the highest standards across the capital and beyond, you can rest assured that you're in good hands when buying a Mizen property. We take great care at every stage of the process, from design to completion, striving to create sustainable developments for today and tomorrow that are both beautiful and energy-efficient whilst representing a sound financial investment.



FIND US

Devon Wharf, Leven Road, Poplar, London E14



57 Commercial Street, London E1 6BD Telephone: 020 7377 2048



Heron House, 109 Wembley Hill Road, Wembley, Middlesex HA9 8DA Telephone: 020 8903 2442



www.mizen.co.uk

Please note: These details are intended to give a general indication of the proposed development and floor layouts. The company reserves the right to alter any part of the development, specification or floor layout at any time. The contents herein shall not form any part of any contract or be a representation inducing such contract. These properties are offered subject to availability and final specification. Purchasers advised to contact the Marketing Agent to ascertain the availability of any particular property and to ensure that what may be on offer suits their particular requirements. The dimensions are intended for guidance only and may vary by plus or minus 5%. Maps not to scale. Travel times are approximate only and taken from Google maps and National Rail. April 2015. Designed and produced by ThinkBDW 01206 546965

MIZEN.CO