









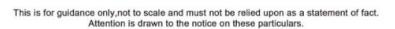
Camden Park Road | Chislehurst | £1,550 pcm

Second floor, 2 bedroom conversion apartment, only 3/4 of a mile from Chislehurst Station and Chislehurst High Street. This property has been refurbished to a very high standard and has accommodation which includes a contemporary style kitchen which is open plan to dining area/lounge, a luxurious bathroom with shower and 2 double bedrooms with the master having a fine feature fireplace and a wall of fitted wardrobes. The views from the rear overlook to communal garden and to the front over the course of Chislehurst Golf Club. There is allocated parking for two cars as well as guest parking, and there is also a personal shed for storage. Available 23/8/16 Council tax Band D EPC Rating E

8 Mountfield

APPROX. GROSS INTERNAL FLOOR AREA 809.74 SQFT / 75.22 SQM





Contact Details

36 Station Square

Petts Wood

Orpington

Kent

BR5 1NA

www.jdmestateagents.com

lettings@jdmlettings.com

01689 838040

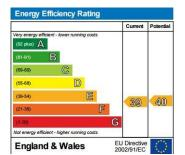
Please refer to our website to see our full Area Guides.

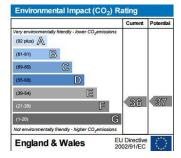












IMPORTANT NOTICE: Every effort has been made to ensure the accuracy of these details however they form no part of any contract and are issued without responsibility on the part of the agents or landlord. Any intending tenant should satisfy themselves by inspection as to the correctness of each statement. Photographs may show only certain parts and aspects of the property at the time when the photographs were taken. We recommend that all information provided is verified by yourselves on inspection.