
THE PERSPECTIVE BUILDING, WATERLOO £515 PER WEEK









•

An excellently proportioned dual aspect apartment of 755 sq ft, with large private terrace and secure parking space, available for long term lease from early March in The Perspective Building, SE1.

This apartment comprises a sizeable reception with kitchen and steps to terrace, two double bedrooms (master with en suite) separate guest bathroom, comfort cooling, a 24hr concierge service and a location within a few minutes walk of Waterloo and Westminster.

Available for viewing now, call us today to arrange an appointment.





You may download, store and use the material for your own personal use and research. You may not republish, retransmit, redistribute or otherwise make the material available to any party or make the same available on any website, online service or bulletin board of your own or of any other party or make the same available in hard copy or in any other media without the website owner's express prior written consent. The website owner's copyright must remain on all reproductions of material taken from this website.

