

THE PERSPECTIVE BUILDING, SOUTH BANK £2,650,000





An exquisite 21st and 22nd floor penthouse apartment of over 2,000 sq ft, affording incredible views over London and two secure underground parking spaces (with the option to purchase two more).


The property comprises a dual reception leading from entrance hall, three bedrooms (two with en suite), further bathroom, eat-in kitchen/diner with floor to ceiling windows and two terraces.

The Perspective Building offers a 24 hour uniformed concierge service, and is located adjacent to Lambeth North Underground and a few moments from Waterloo Station and the South Bank.

Available chain free and to view via Prime London.

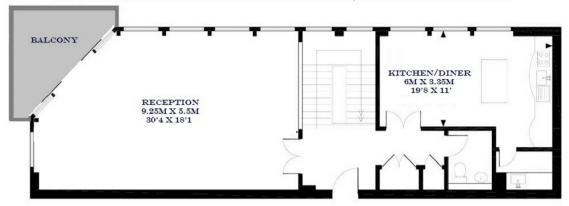


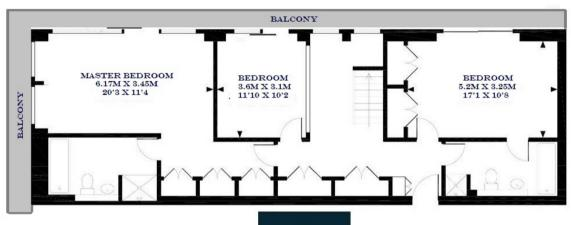






THE PERSPECTIVE BUILDING, 100 WESTMINSTER BRIDGE ROAD, LONDON SE1 PENTHOUSE (TWENTY FIRST AND TWENTY SECOND FLOOR) APPROXIMATE GROSS INTERNAL AREA 2,080 SQ FT / 193.24 SQM





PRIME LONDON





