

THE PERSPECTIVE BUILDING, SOUTH BANK £1,900 PER WEEK





An exquisite 21st and 22nd floor penthouse apartment, affording incredible views over London and a luxurious interior of 1755 sq ft (163 sqm), available to lease from August.


The property comprises a huge reception leading from entrance hall, three bedrooms (two with en suite), further bathroom, eat-in kitchen/diner with floor to ceiling windows and two terraces.

The Perspective Building offers a 24 hour uniformed concierge service, and is located adjacent to Lambeth North Underground and a few moments from Waterloo Station and the South Bank.



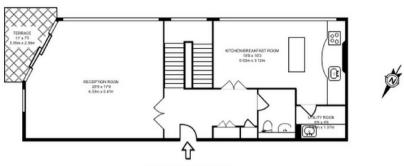




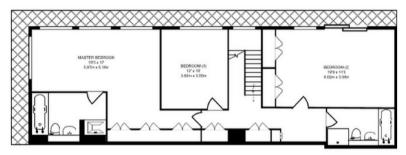


THE PERSPECTIVE BUILDING, 100 WESTMINSTER BRIDGE ROAD

TWENTY-FIRST AND TWENTY-SECOND FLOORS



823 SQ FT/76.52 SQ M



922 SQ FT/85.71 SQ M







